

## Back to organic growth with maintained good profitability

### Organic growth in challenging market

- Net revenue was SEK 159.6 million (+24.7% vs last year). Organic net revenue growth was +14.1% vs last year.
- Macro economic climate remains challenging across most European markets.

### Healthy margin maintained

- EBIT was SEK 18.6 (16.6) million representing a +12.3% increase compared to last year.
- EBIT margin was 11.7% (13.0%) representing a decrease of -1.3 percentage points vs last year.
- Lower gross margin and growth investment driving EBIT margin decrease.


### Strong financial position maintained

- Net cash of SEK 112 million and SEK 136 million in cash on hand.
- Inventory as percent of LTM decreased to 23.9% and no debt to financial institutions.

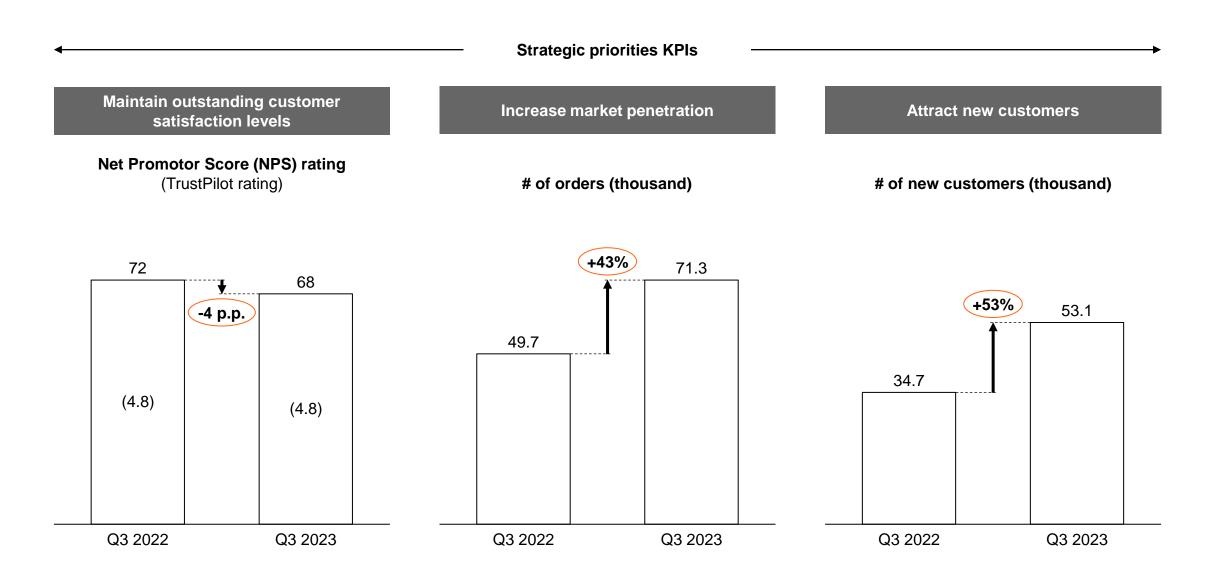
### Positive impact from strategic initiatives

- New e-commerce platform development progressing and now live in 20 markets.
- Strategic KPIs developing well with order count and new customer count growth of 43% and 53% respectively.
- Customer satisfaction levels remain high with an NPS-value of 68.

# **Business Update**

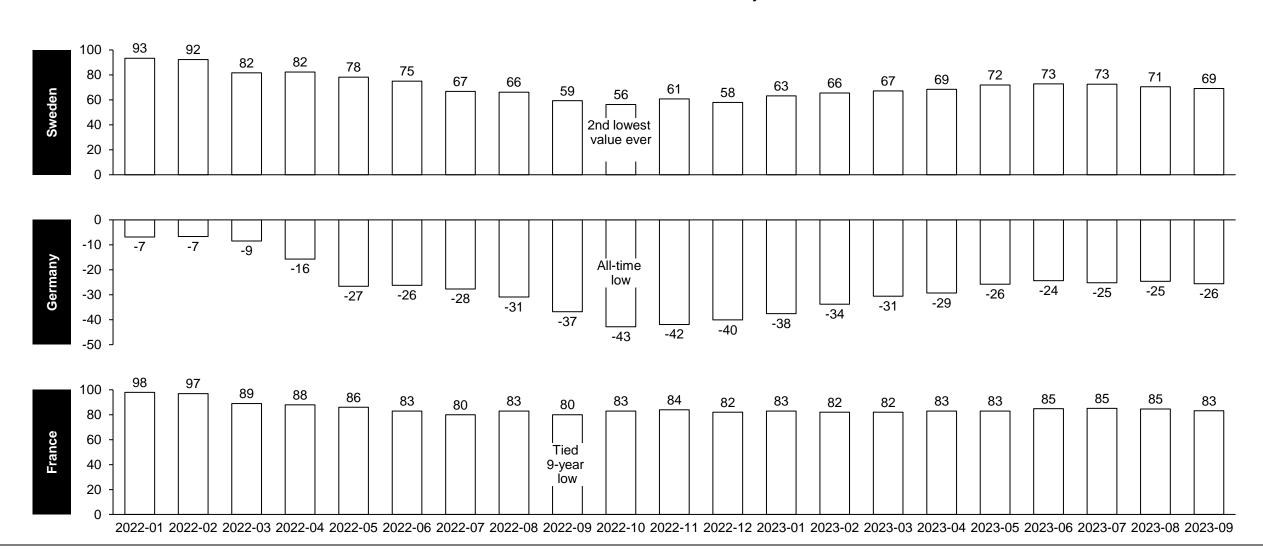


## Significant YoY improvement in order count and customers acquired



## Consumer confidence stable at a historically low level

### Consumer confidence index across selected key markets



**RUGVISTA** 

Source: Trading Economics

## New e-com platform now available in 20+ markets

### Rugvista domains on new platform<sup>1</sup>



### **Early insights:**

- Web-shop KPIs continue to be promising despite feature-set still being very immature, e.g., internal search
- Content production starting to ramp up and organic search visibility starting to improve across multiple markets

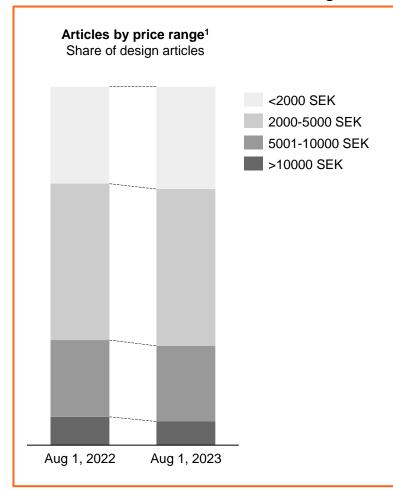
### **Next steps:**

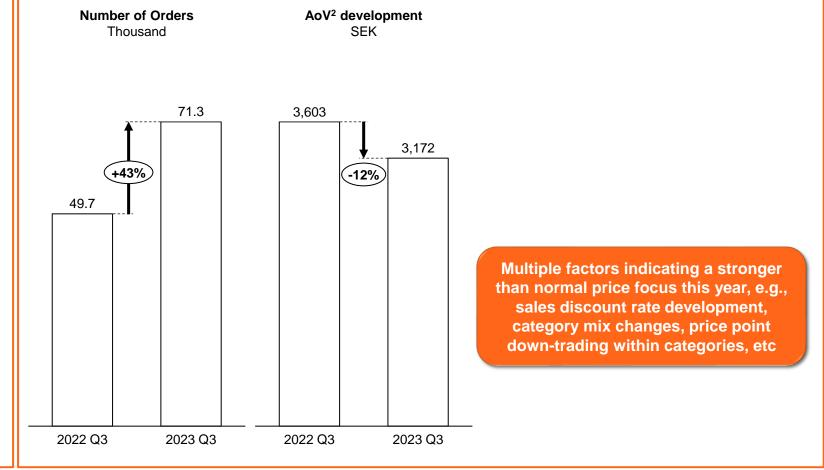
- Finalize checkout development and rollout into additional markets
- Initiate development of "MyPages 2.0" feature

## Average order value decrease driven by customers' focus on price


Marginal year-over-year difference in price attractiveness of our assortment offering...





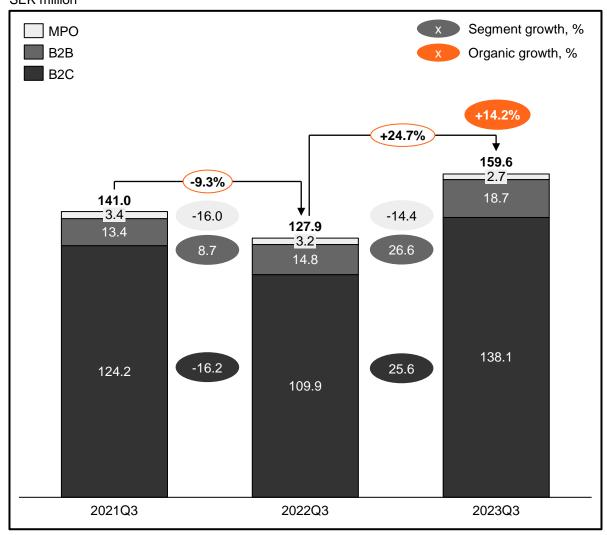


# **Financial Update**

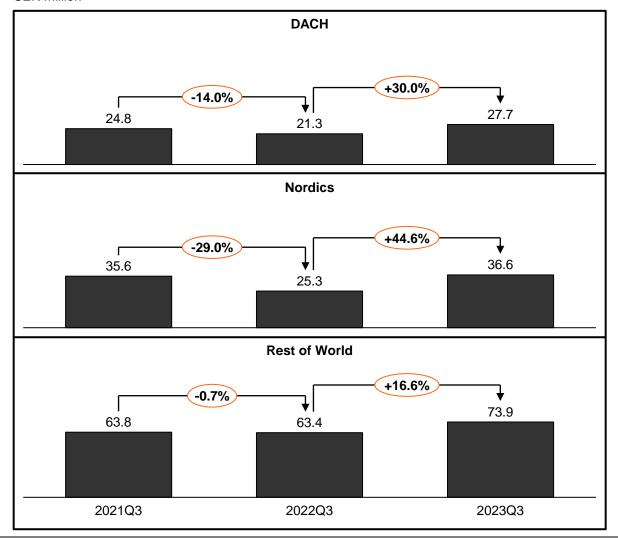


## Return to organic growth

### **Group net revenue – Quarter**<sup>1</sup> SEK million



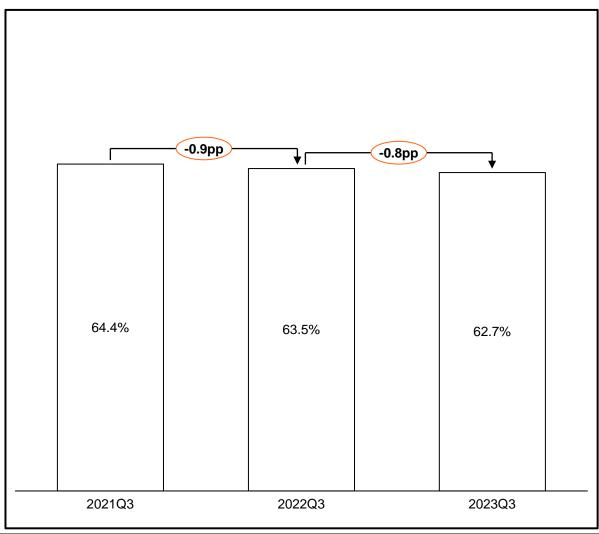
## Net revenue B2C by region – Quarter SEK million



## Decreased gross margin due to increased product cost

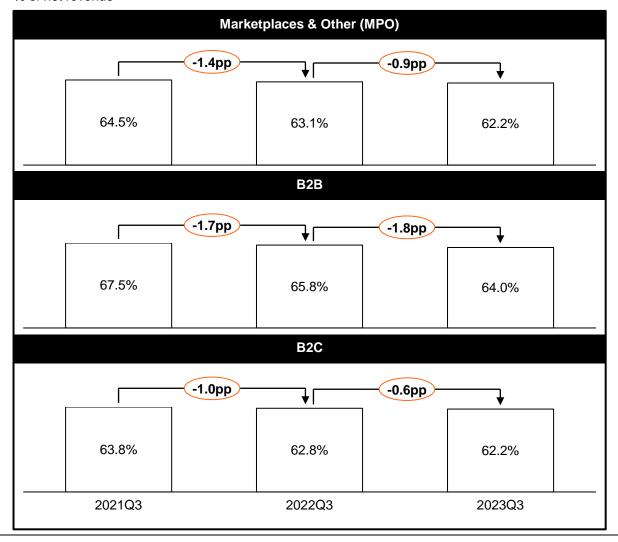
### Gross margin – Group

% of net revenue



### **Gross Margin - Segments**

% of net revenue



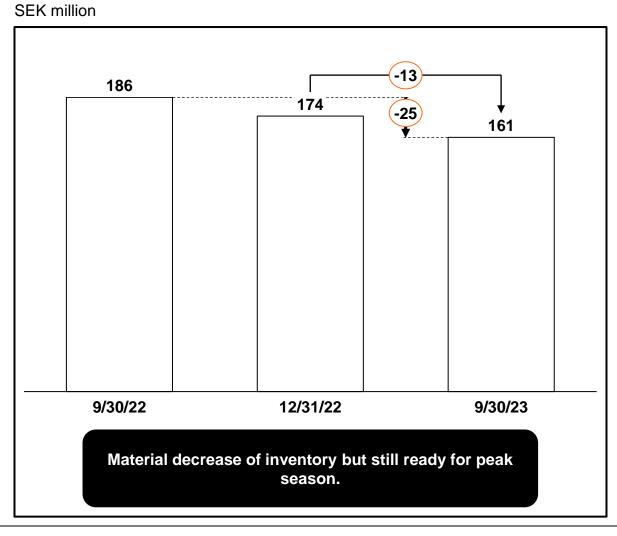
### **Financial Update**

## Increased EBIT but lower EBIT margin

	YTD				Q3			
Cost ratios & EBIT-margin Percent of net revenue	2021	2022	2023	Δ ′23 vs ′22	2021	2022	2023	Δ ′23 vs ′22
ods for resale	-35.7%	-38.3%	-37.3%	+1.0pp	-35.8%	-36.9%	-37.6%	-0.7pp
her external expenses	-35.7%	-38.1%	-37.2%	+0.9pp	-36.5%	-34.3%	-37.9%	-3.6pp
rsonnel expenses	-9.2%	-12.0%	-11.1%	+0.9pp	-9.3%	-11.9%	-10.1%	+1.8pp
er operating expenses	-0.3%	-1.2%	-0.7%	+0.5pp	-0.9%	-2.3%	-1.2%	+1.1pp
preciation & Amortization	-1.3%	-1.9%	-1.9%	0.0pp	-1.5%	-2.1%	-1.9%	+0.2pp
ιτ	18.0%	8.9%	11.9%	+3.0pp	16.2%	13.0%	11.7%	-1.3pp

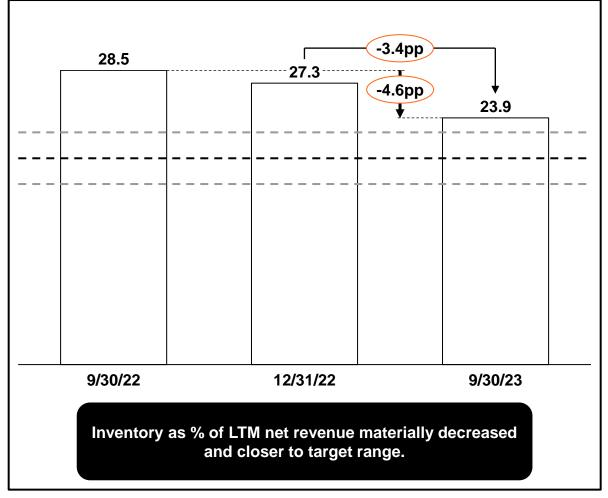
## Inventory decreasing and approaching target range

### Inventory value

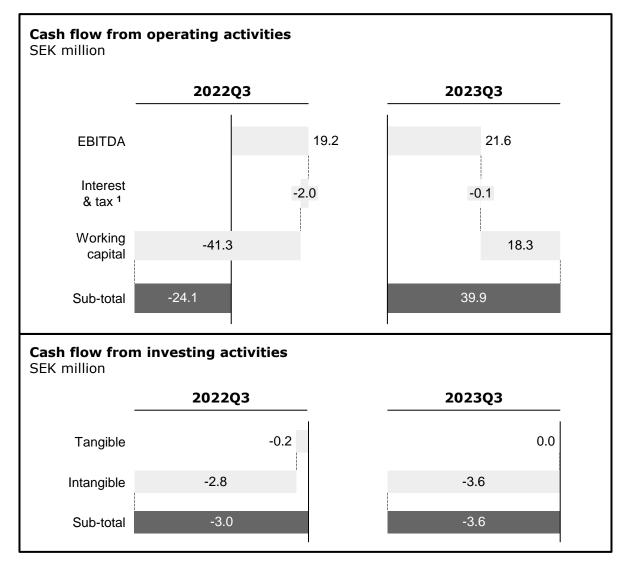


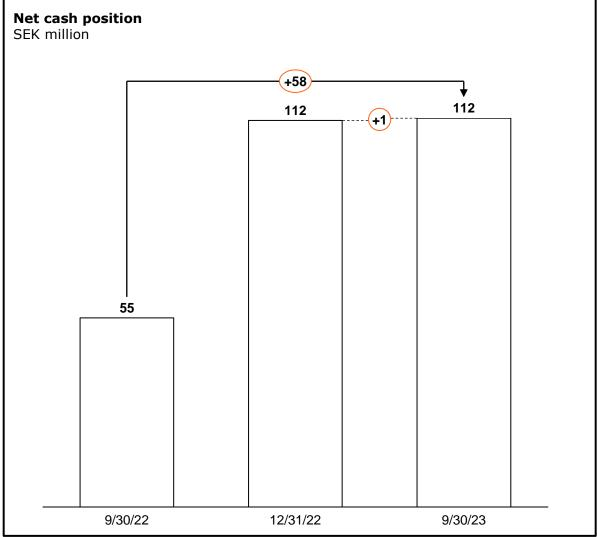
### Inventory as share of LTM<sup>1</sup> net revenue

Percent



## Strong cash flow development





## Ready to successfully navigate 2023 peak season

### Organic profitable growth achieved

- Net revenue increased by 24.7% to SEK 159.6 million (+24.7% organic growth) despite challenging market conditions.
- Gross margin decreased to 62.7% (63.5%) driven by lower product margin as customer's focusing on price at a higher degree than normal.
- EBIT margin decreased to 11.7% (13.0%) and EBIT increased by 12.7% to SEK 18.6 (16.6) million.

### **Continued strong financial position**

- SEK 112 million net cash position, SEK 136 million cash-on-hand, and no debt to financial institutions.
- SEK 161 million in inventory (23.9% of LTM net revenue) ahead of peak-season.

### Looking forward to effectively navigating rest of year

- Rest of year market outlook remains uncertain and Q4 '22 comparables more challenging.
- Focus now on successfully executing commercial plan for 2023 peak-season.
- Continue investment and focus on e-commerce platform development, e.g., new checkout and MyAccount functionality.



# **Additional information**



### Financial calendar

Activity	Date	Conference call	
Year-end report 2023	February 8, 2024	09:00-10:00 CET	
Annual report 2023	April 18, 2024		
Interim report January – March 2024	May 8, 2024	09:00-10:00 CEST	
AGM 2024	May 23, 2024		
Interim report January – June 2024	August 15, 2024	09:00-10:00 CEST	
Interim report January - September 2024	November 7, 2024	09:00-10:00 CET	
Year-end report 2024	February 8, 2025	09:00-10:00 CET	

### **Certified Advisor**

### **FNCA Sweden AB**

Box 5216 Nybrogatan 34, SE-102 45 Stockholm info@fnca.se

### **Contact information**

### **Michael Lindskog**

CEO

Michael.Lindskog@rugvista.se

### **Joakim Tuvner**

CFO

Joakim.Tuvner@rugvista.se

### **Corporate & investor information**

InvestorRelations@rugvistagroup.com www.rugvistagroup.com Phone +46 40 668 81 04

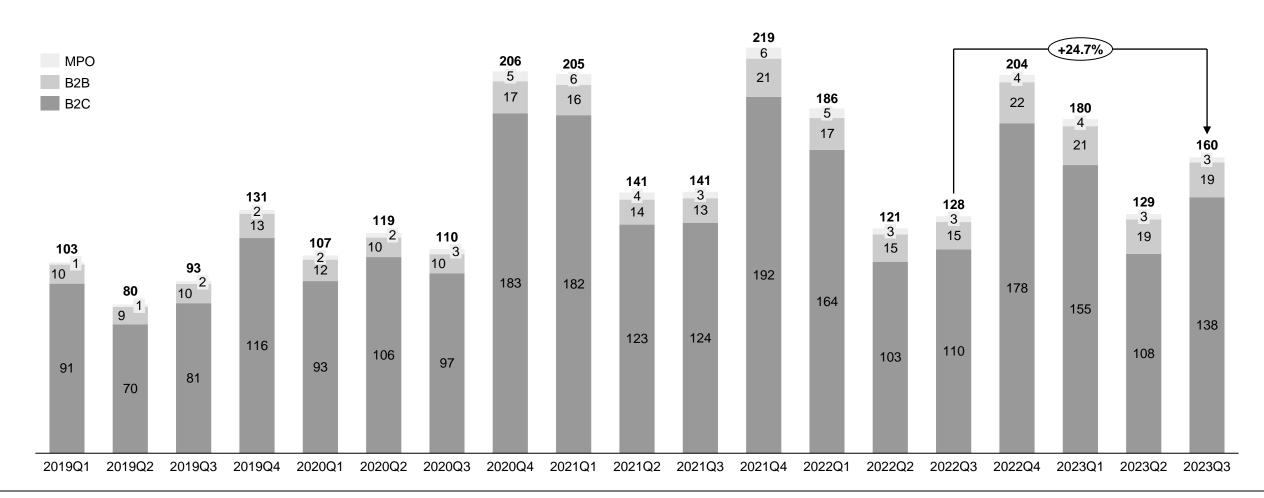
### **Headquarters and visitor address**

### **Rugvista Group AB (publ)**

Ringugnsgatan 11 SE-216 16 Limhamn Sweden

## Historical quarterly information – net revenue

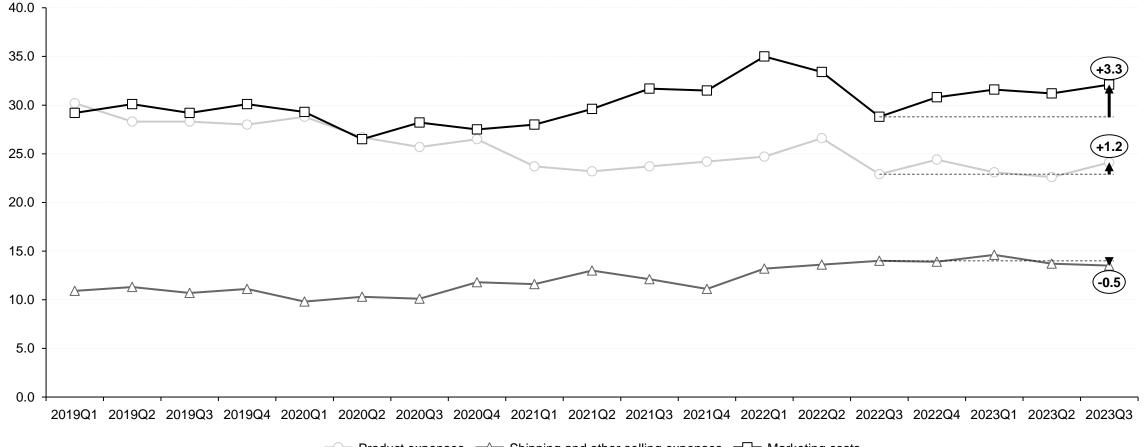
## Quarterly net revenue by segment SEK million



## Historical quarterly information – selected cost items

### Quarterly development for selected cost items

Percent of net revenue



— Product expenses — Shipping and other selling expenses — Marketing costs

## Introduction to what we are aiming to achieve

### Strategic initiatives

### Win the key European markets

e.g., enhance localization and invest into building a known and preferred brand over time.

### Showcase our assortment

e.g., emphasize our exclusive products, more inspirational & informative content, and improve website usability.

### Be world-class in everything we do

e.g., develop tools & processes to steer and continuously optimize commercial as well as operational performance.

### Capture selected marketplace opportunities

e.g., scale Amazon business through assortment optimization and leveraging available tools.

Continue to ensure high customer satisfaction ratings Leverage data & technology to fuel the initiatives

#### Vision

## To become the *Center of Gravity* for the European rug industry

## **About Rugvista Group AB (publ)**

### Introduction

Rugvista Group is one of the leading European direct-to-consumer online platforms within carpet and rug sales through its online stores, available in 20 different languages, using the Rugvista and Carpetvista brands.

The company was founded in 2005 and offers a broad and relevant range of quality design and traditional carpets and rugs. Rugvista Group offers its EU based customers free deliveries and returns free of charge.

The Group's operations are divided into three segments: B2C, B2B, and Marketplaces & Other (MPO). The B2C segment represents the consumer market and is the Company's core segment.

### Purpose and vision

Rugvista Group's purpose is to help people to a home they love.

Rugvista Group has defined three visions, each of which has a clear ambition.

- Business
   To be the center of gravity for the European rug industry.
- Sustainability
   To lead the rug industry towards a socially and environmentally sustainable future.
- People
   To attract, motivate, and retain extraordinary people.

### **Strengths and competitive advantages**

Rugvista Group considers itself having several strengths and competitive advantages which contributes to the Group's ability to realize strategic objectives and reaching financial targets.

- o Large European rug market with strong momentum for online sales.
- o Attractive position in a market in which size is important.
- o Large and growing customer base in Europe.
- o Product expertise and assortment.
- o Data-driven operational platform.
- o Financial profile combining growth and profitability.
- A well-qualified Board of Directors and management team with extensive and relevant experience.

### **Financial targets**

The Board of Directors has adopted the following financial targets for the medium-to long-term:

- Rugvista Group targets to organically grow net revenues by approximately 20 percent per year.
- o Rugvista Group targets to maintain an EBIT margin of at least 15 percent.
- Rugvista Group targets to invest resources into growth and developing the business. In addition, Rugvista Group aims to pay out up to 50 percent of annual net profits in dividends to shareholders.

